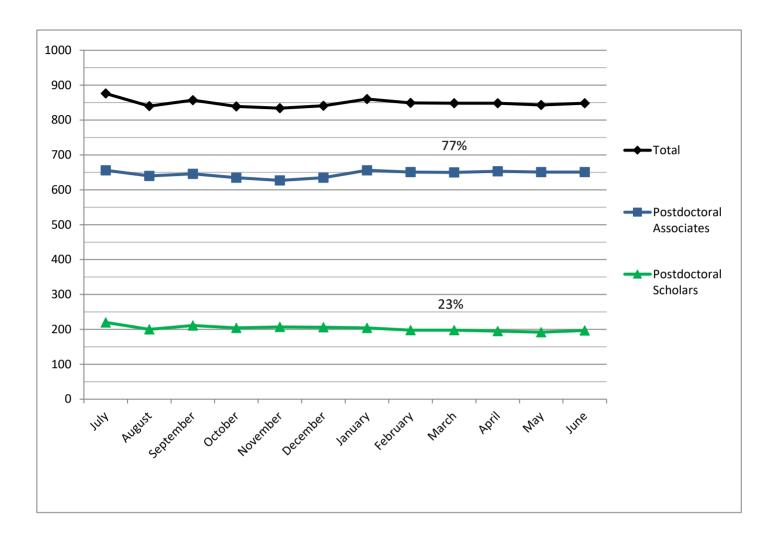
University of Pittsburgh June 2021 Postdoctoral Data Table of Contents

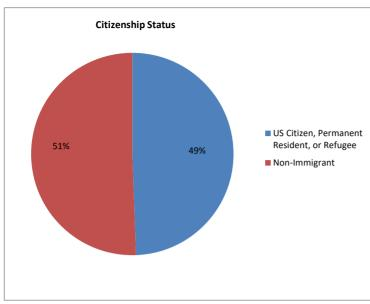
I.	Postdoctoral Data by Classification	1
II.	Postdoctoral Data by Citizenship and Ethnic Origin	2
III.	Postdoctoral Data by Gender	3
IV.	Postdoctoral Data by Unit	4
	a. Schools of the Health Sciences	5
	i. Postdoctoral Data by Citizen and Ethnic Origin	6
	ii. Postdoctoral Data by Gender	7
	b. School of Medicine	8
	i. By Department	9
	c. Kenneth P. Dietrich School of Arts & Sciences	10
	i. By Department	11
	d. Swanson School of Engineering	12
	i. By Department	13
	e. Graduate School of Public Health	14
	i. By Department	15
	f. School of Health and Rehabilitation Sciences	16
	g. School of Pharmacy	17
	h. Learning Research & Development Center	18
	i. School of Nursing	19
	j. School of Dental Medicine	20
	k. University Center for International Studies	21
	I. SVC Health Sciences	22
	m. Graduate School of Public & International Affairs	23
	n. School of Social Work	24
	o. School of Education	25
	p. KATZ Graduate School of Business	26
	q. School of Computing and Information	27
	r. SVC and Provost	28
	s. UPMC Hillman Cancer Center	29
	t. Student Affairs	30

University of Pittsburgh June 2021 Postdoctoral Data by Classification

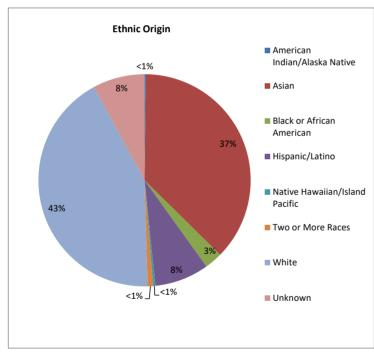


	Total	Postdoctoral Associates	Postdoctoral Scholars
July	876	656	220
August	840	640	200
September	857	646	211
October	839	635	204
November	834	627	207
December	841	635	206
January	860	656	204
February	849	651	198
March	848	650	198
April	848	653	195
Мау	843	651	192
June	848	651	197

University of Pittsburgh June 2021 Postdoctoral Data by Citizenship and Ethnic Origin

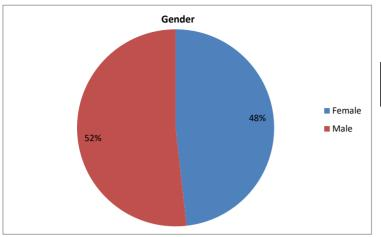


US Citizen, Permanent Resident, or Refugee	419
Non-Immigrant	429
Total	848

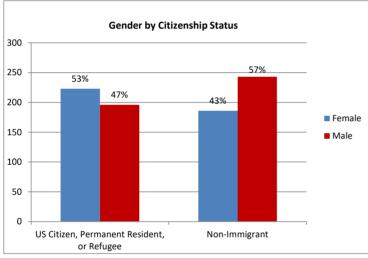


Total	848
Unknown	67
White	361
Two or More Races	7
Native Hawaiian/Island Pacific	3
Hispanic/Latino	70
Black or African American	23
Asian	315
American Indian/Alaska Native	2

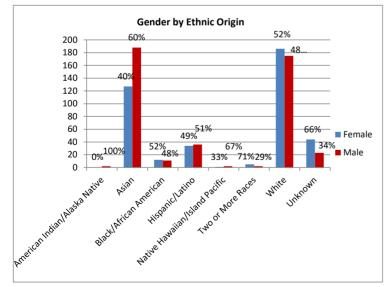
University of Pittsburgh June 2021 Postdoctoral Data by Gender



Female	409
Male	439
Total	848

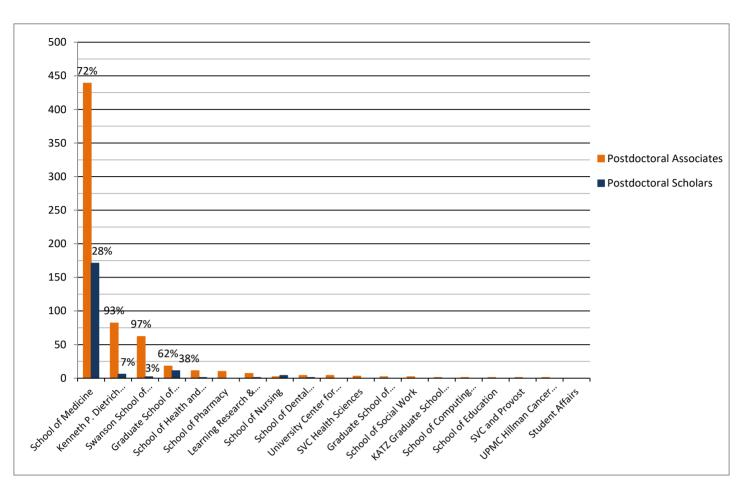


	Total	Female	Male
US Citizen, Permanent Resident, or Refugee	419	223	196
Non-Immigrant	429	186	243
Totals	848	409	439



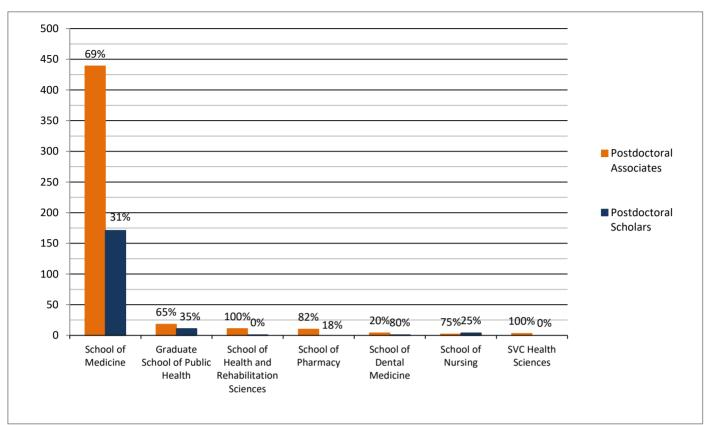
	Total	Female	Male
American Indian/Alaska Native	2	0	2
Asian	315	127	188
Black/African American	23	12	11
Hispanic/Latino	70	34	36
Native Hawaiian/Island Pacific	3	1	2
Two or More Races	7	5	2
White	361	186	175
Unknown	67	44	23
Total	848	409	439

University of Pittsburgh June 2021 Postdoctoral Data by Unit



School	Total	Postdoctoral Associates	Postdoctoral Scholars
School of Medicine	610	439	171
Kenneth P. Dietrich School of Arts & Sciences	88	82	6
Swanson School of Engineering	64	62	2
Graduate School of Public Health	29	18	11
School of Health and Rehabilitation Sciences	12	11	1
School of Pharmacy	10	10	0
Learning Research & Development Center	8	7	1
School of Nursing	6	2	4
School of Dental Medicine	5	4	1
University Center for International Studies	4	4	0
SVC Health Sciences	3	3	0
Graduate School of Public & International Affairs	2	2	0
School of Social Work	2	2	0
KATZ Graduate School of Business	1	1	0
School of Computing and Information	1	1	0
School of Education	1	1	0
SVC and Provost	1	1	0
UPMC Hillman Cancer Center	1	1	0
Student Affairs	0	0	0
Total	848	651	197

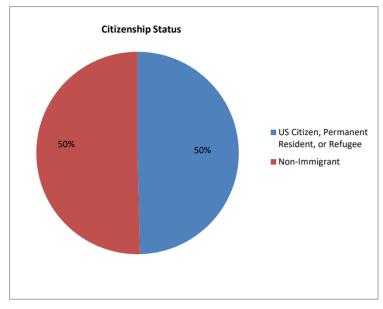
University of Pittsburgh June 2021 Postdoctoral Data Schools of the Health Sciences



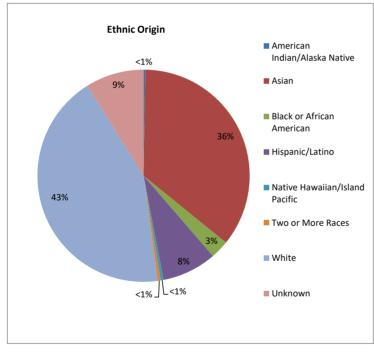
School To		otal	Postdoctoral Associates		Postdoctoral Scholars	
501001	iotai					
		% of the		% of the		% of the
	Number	University	Number	University	Number	University
		Total		Total		Total
School of Medicine	610	72%	439	67%	171	87%
Graduate School of Public Health	29	3%	18	3%	11	6%
School of Health and Rehabilitation Sciences	12	1%	11	2%	1	1%
School of Pharmacy	10	1%	10	2%	0	0%
School of Dental Medicine	5	1%	4	1%	1	1%
School of Nursing	6	1%	2	0%	4	2%
SVC Health Sciences	3	0%	3	0%	0	0%
Subtotal Within the Health Sciences	675	-	487	-	188	-
University Total	848	-	651	-	197	-

School	т	otal		loctoral ociates		doctoral holars
		% of the		% of the		% of the
	Number	University	Number	University	Number	University
		Total		Total		Total
Within the Health Sciences	675	80%	487	75%	188	95%
Outside the Health Sciences	173	20%	164	25%	9	5%
University Total	848	100%	651	100%	197	100%

University of Pittsburgh June 2021 Postdoctoral Data by Citizenship and Ethnic Origin Schools of the Health Sciences

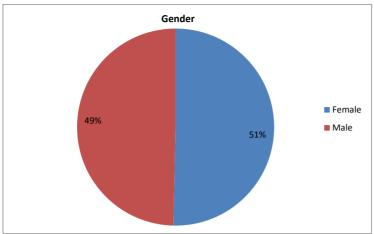


US Citizen, Permanent Resident, or Refugee	335
Non-Immigrant	340
Total	675

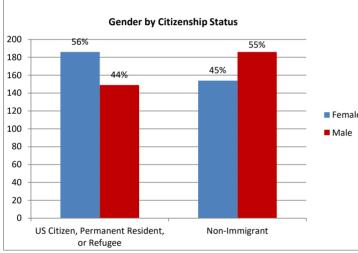


American Indian/Alaska Native	2
Asian	240
Black or African American	19
Hispanic/Latino	56
Native Hawaiian/Island Pacific	3
Two or More Races	3
White	292
Unknown	60
Total	675

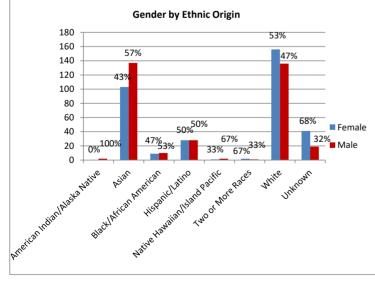
University of Pittsburgh June 2021 Postdoctoral Data by Gender Schools of the Health Sciences



Total	675
Male	335
Female	340

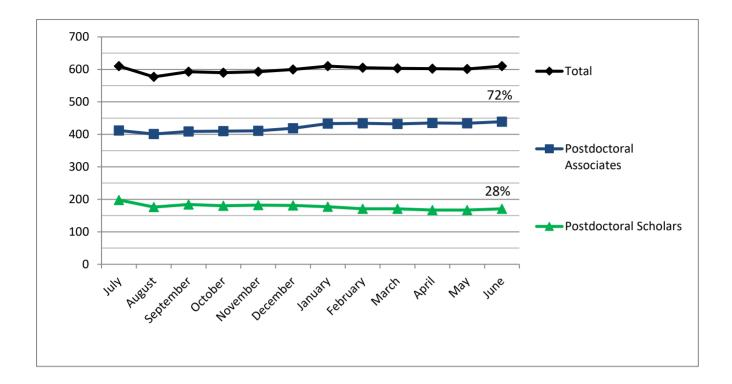


	Total	Female	Male
S Citizen, Permanent Resident, Refugee	335	186	149
on-Immigrant	340	154	186
otals	675	340	335
	Refugee on-Immigrant	S Citizen, Permanent Resident, 335 Refugee 340 on-Immigrant 340	S Citizen, Permanent Resident, Refugee 335 186 on-Immigrant 340 154



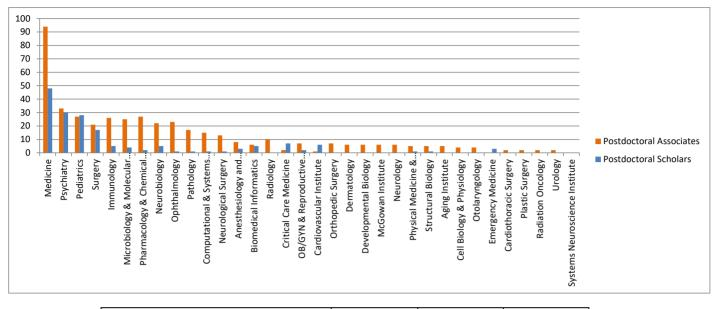
	Total	Female	Male
American Indian/Alaska Native	2	0	2
Asian	240	103	137
Black/African American	19	9	10
Hispanic/Latino	56	28	28
Native Hawaiian/Island Pacific	3	1	2
Two or More Races	3	2	1
White	292	156	136
Unknown	60	41	19
Total	675	340	335

University of Pittsburgh June 2021 Postdoctoral Data School of Medicine



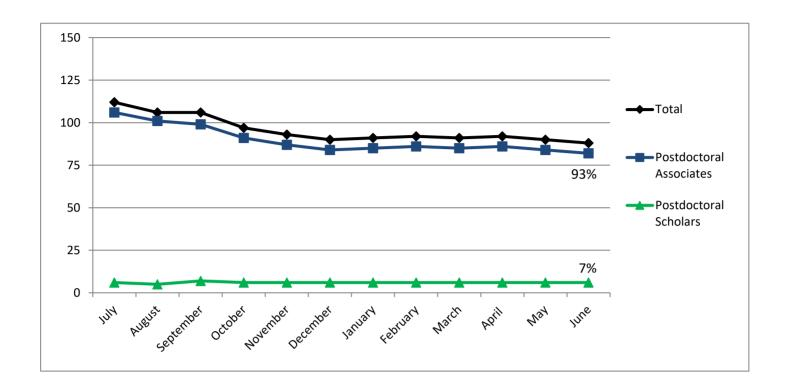
	Total	Postdoctoral Associates	Postdoctoral Scholars
July	610	412	198
August	577	401	176
September	593	409	184
October	590	410	180
November	593	411	182
December	600	419	181
January	610	433	177
February	605	434	171
March	603	432	171
April	602	435	167
May	601	434	167
June	610	439	171

University of Pittsburgh June 2021 Postdoctoral Data School of Medicine by Department



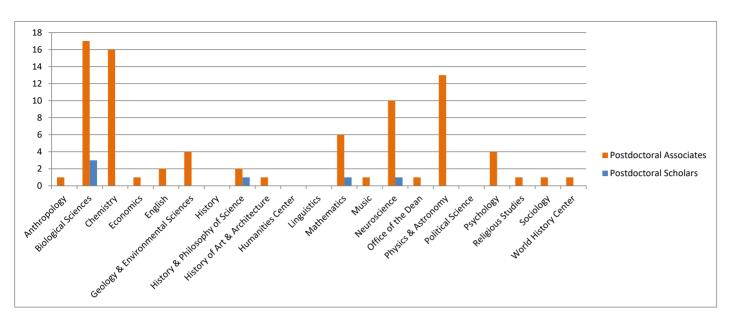
Department	Total	Postdoctoral	Postdoctoral
	1.42	Associates	Scholars
Medicine	142	94	48
Psychiatry	63	33	30
Pediatrics	55	27	28
Surgery	38	21	17
Immunology	31	26	5
Microbiology & Molecular Genetics	29	25	4
Pharmacology & Chemical Biology	29	27	2
Neurobiology	27	22	5
Ophthalmology	24	23	1
Pathology	18	17	1
Computational & Systems Biology	16	15	1
Neurological Surgery	14	13	1
Anesthesiology and Perioperative Medicine	11	8	3
Biomedical Informatics	11	6	5
Radiology	10	10	0
Critical Care Medicine	9	2	7
OB/GYN & Reproductive Sciences	9	7	2
Cardiovascular Institute	7	1	6
Orthopedic Surgery	7	7	0
Dermatology	6	6	0
Developmental Biology	6	6	0
McGowan Institute	6	6	0
Neurology	6	6	0
Physical Medicine & Rehabilitation	6	5	1
Structural Biology	6	5	1
Aging Institute	5	5	0
Cell Biology & Physiology	4	4	0
Otolaryngology	4	4	0
Emergency Medicine	3	0	3
Cardiothoracic Surgery	2	2	0
Plastic Surgery	2	2	0
Radiation Oncology	2	2	0
Urology	2	2	0
Systems Neuroscience Institute	0	0	0
Totals	610	439	171

University of Pittsburgh June 2021 Postdoctoral Data Kenneth P. Dietrich School of Arts & Sciences



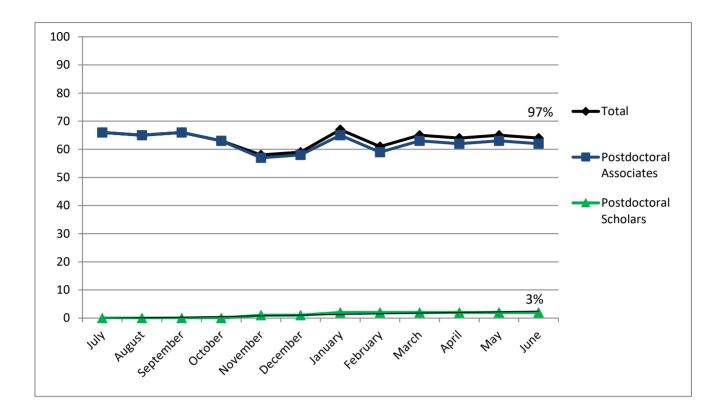
	Total	Postdoctoral Associates	Postdoctoral Scholars
July	112	106	6
August	106	101	5
September	106	99	7
October	97	91	6
November	93	87	6
December	90	84	6
January	91	85	6
February	92	86	6
March	91	85	6
April	92	86	6
May	90	84	6
June	88	82	6

University of Pittsburgh June 2021 Postdoctoral Data Kenneth P. Dietrich School of Arts & Sciences by Department



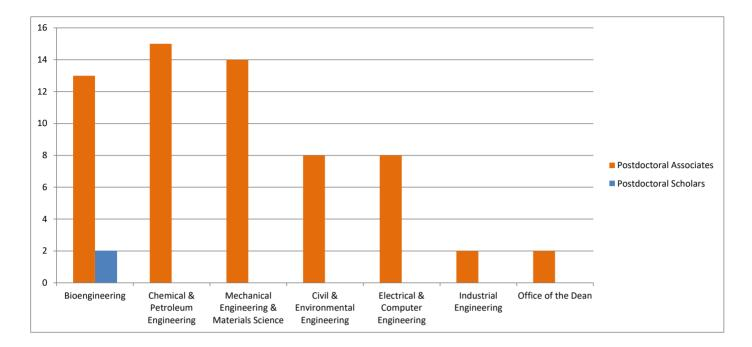
Department	Total	Postdoctoral Associates	Postdoctoral Scholars
Anthropology	1	1	0
Biological Sciences	20	17	3
Chemistry	16	16	0
Economics	1	1	0
English	2	2	0
Geology & Environmental Sciences	4	4	0
History	0	0	0
History & Philosophy of Science	3	2	1
History of Art & Architecture	1	1	0
Humanities Center	0	0	0
Linguistics	0	0	0
Mathematics	7	6	1
Music	1	1	0
Neuroscience	11	10	1
Office of the Dean	1	1	0
Physics & Astronomy	13	13	0
Political Science	0	0	0
Psychology	4	4	0
Religious Studies	1	1	0
Sociology	1	1	0
World History Center	1	1	0
Totals	88	82	6

University of Pittsburgh June 2021 Postdoctoral Data Swanson School of Engineering



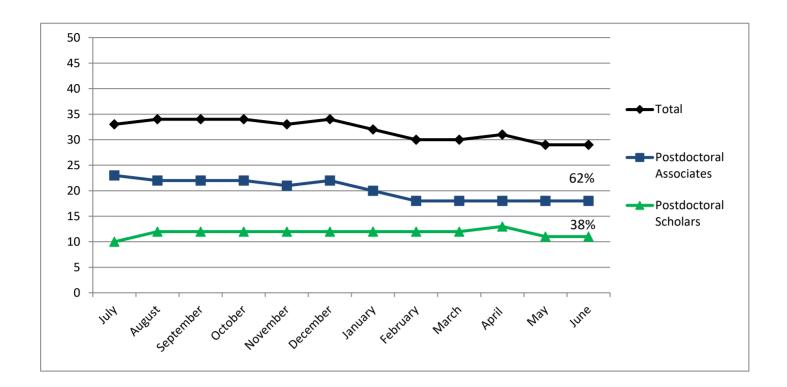
	Total	Postdoctoral Associates	Postdoctoral Scholars
July	66	66	0
August	65	65	0
September	66	66	0
October	63	63	0
November	58	57	1
December	59	58	1
January	67	65	2
February	61	59	2
March	65	63	2
April	64	62	2
May	65	63	2
June	64	62	2

University of Pittsburgh June 2021 Postdoctoral Data Swanson School of Engineering by Department



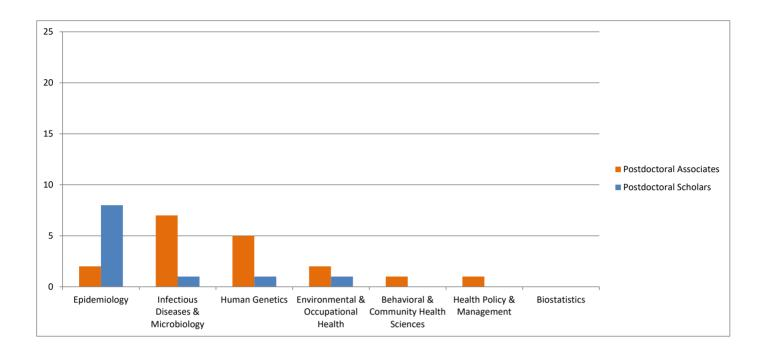
Department	Total	Postdoctoral Associates	Postdoctoral Scholars
Bioengineering	15	13	2
Chemical & Petroleum Engineering	15	15	0
Mechanical Engineering & Materials Science	14	14	0
Civil & Environmental Engineering	8	8	0
Electrical & Computer Engineering	8	8	0
Industrial Engineering	2	2	0
Office of the Dean	2	2	0
Totals	64	62	2

University of Pittsburgh June 2021 Postdoctoral Data Graduate School of Public Health



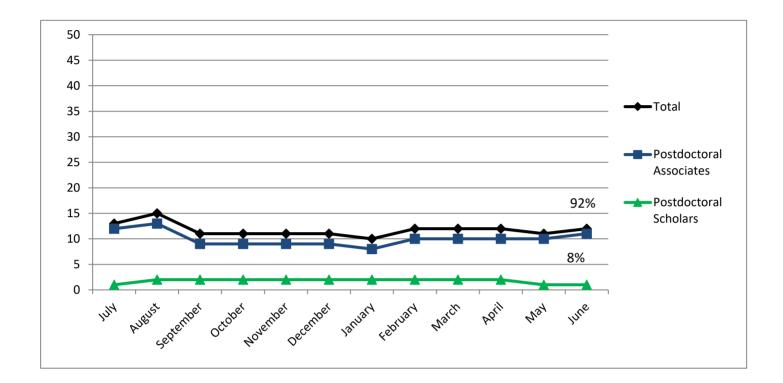
	Total	Postdoctoral	Postdoctoral
		Associates	Scholars
July	33	23	10
August	34	22	12
September	34	22	12
October	34	22	12
November	33	21	12
December	34	22	12
January	32	20	12
February	30	18	12
March	30	18	12
April	31	18	13
May	29	18	11
June	29	18	11

University of Pittsburgh June 2021 Postdoctoral Data Graduate School of Public Health by Department



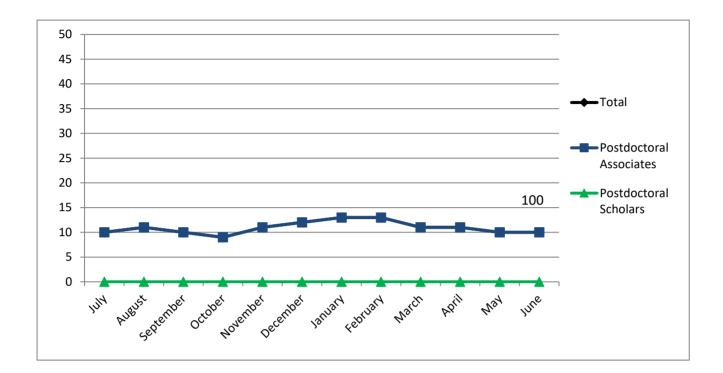
Department	Total	Postdoctoral Associates	Postdoctoral Scholars
Epidemiology	10	2	8
Infectious Diseases & Microbiology	8	7	1
Human Genetics	6	5	1
Environmental & Occupational Health	3	2	1
Behavioral & Community Health Sciences	1	1	0
Health Policy & Management	1	1	0
Biostatistics	0	0	0
Totals	29	18	11

University of Pittsburgh June 2021 Postdoctoral Data School of Health and Rehabiliation Sciences



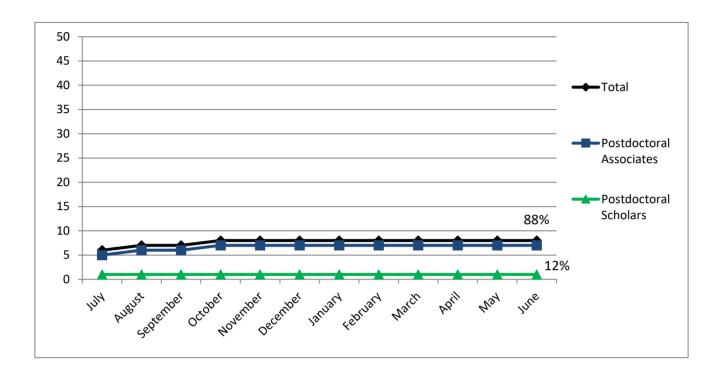
	Total	Postdoctoral Associates	Postdoctoral Scholars
July	13	12	1
August	15	13	2
September	11	9	2
October	11	9	2
November	11	9	2
December	11	9	2
January	10	8	2
February	12	10	2
March	12	10	2
April	12	10	2
May	11	10	1
June	12	11	1

University of Pittsburgh June 2021 Postdoctoral Data School of Pharmacy



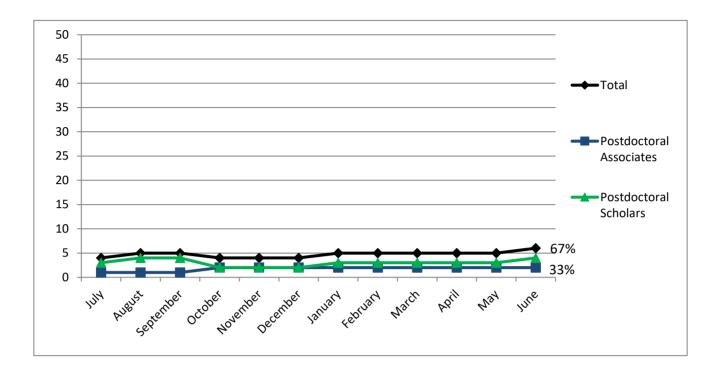
	Total	Postdoctoral Associates	Postdoctoral Scholars
July	10	10	0
August	11	11	0
September	10	10	0
October	9	9	0
November	11	11	0
December	12	12	0
January	13	13	0
February	13	13	0
March	11	11	0
April	11	11	0
May	10	10	0
June	10	10	0

University of Pittsburgh June 2021 Postdoctoral Data Learning Research & Development Center



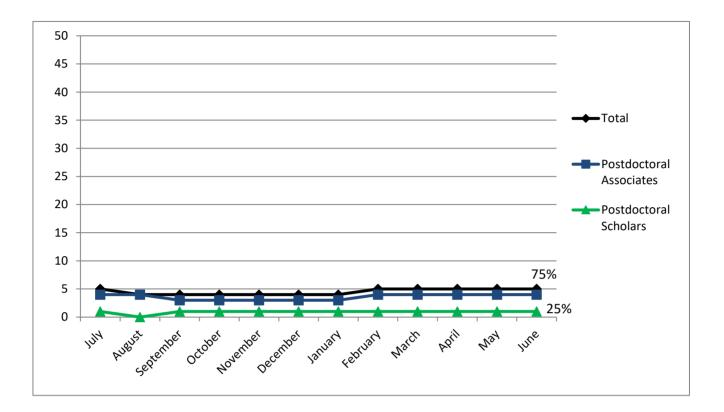
	Total	Postdoctoral Associates	Postdoctoral Scholars
July	6	5	1
August	7	6	1
September	7	6	1
October	8	7	1
November	8	7	1
December	8	7	1
January	8	7	1
February	8	7	1
March	8	7	1
April	8	7	1
May	8	7	1
June	8	7	1

University of Pittsburgh June 2021 Postdoctoral Data School of Nursing



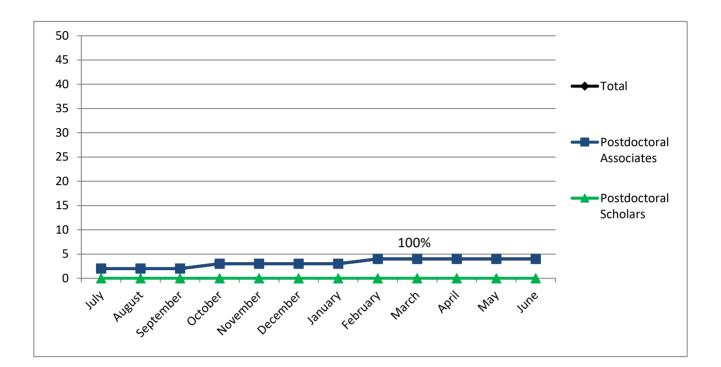
	Total	Postdoctoral Associates	Postdoctoral Scholars
July	4	1	3
August	5	1	4
September	5	1	4
October	4	2	2
November	4	2	2
December	4	2	2
January	5	2	3
February	5	2	3
March	5	2	3
April	5	2	3
May	5	2	3
June	6	2	4

University of Pittsburgh June 2021 Postdoctoral Data School of Dental Medicine



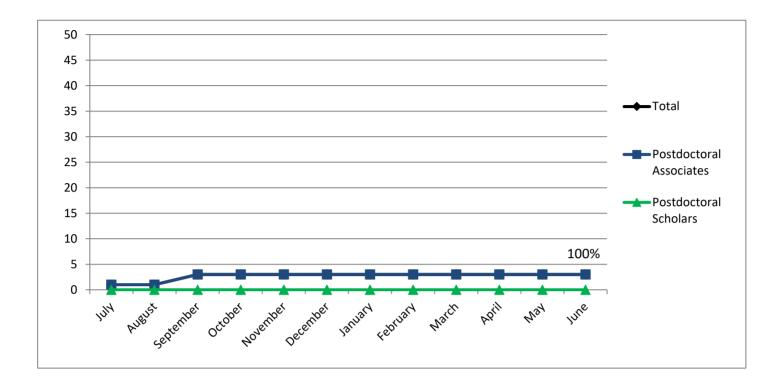
	Total	Postdoctoral Associates	Postdoctoral Scholars
July	5	4	1
August	4	4	0
September	4	3	1
October	4	3	1
November	4	3	1
December	4	3	1
January	4	3	1
February	5	4	1
March	5	4	1
April	5	4	1
May	5	4	1
June	5	4	1

University of Pittsburgh June 2021 Postdoctoral Data University Center for International Studies



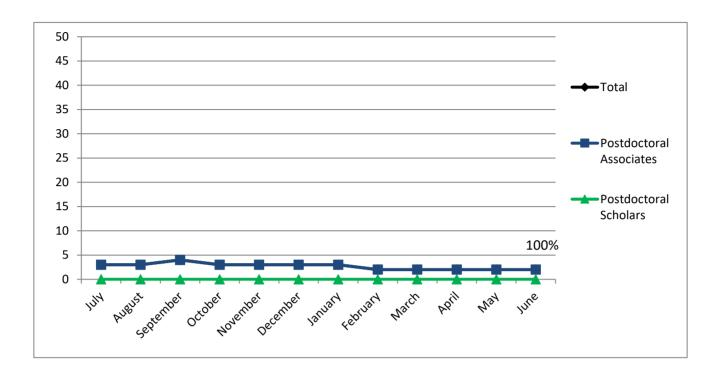
	Total	Postdoctoral Associates	Postdoctoral Scholars
July	2	2	0
August	2	2	0
September	2	2	0
October	3	3	0
November	3	3	0
December	3	3	0
January	3	3	0
February	4	4	0
March	4	4	0
April	4	4	0
May	4	4	0
June	4	4	0

University of Pittsburgh June 2021 Postdoctoral Data SVC Health Sciences



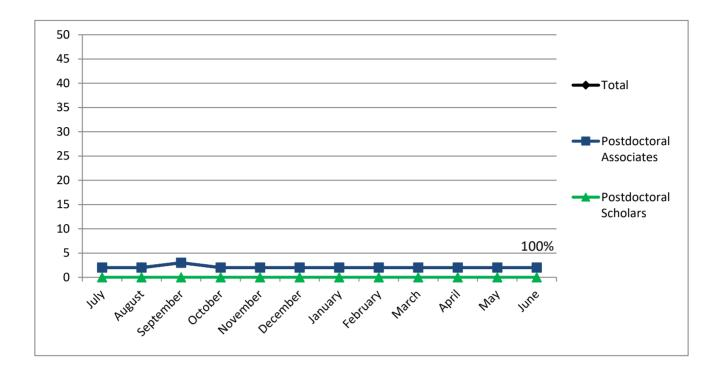
	Total	Postdoctoral Associates	Postdoctoral Scholars
July	1	1	0
August	1	1	0
September	3	3	0
October	3	3	0
November	3	3	0
December	3	3	0
January	3	3	0
February	3	3	0
March	3	3	0
April	3	3	0
May	3	3	0
June	3	3	0

University of Pittsburgh June 2021 Postdoctoral Data Graduate School of Public & International Affairs



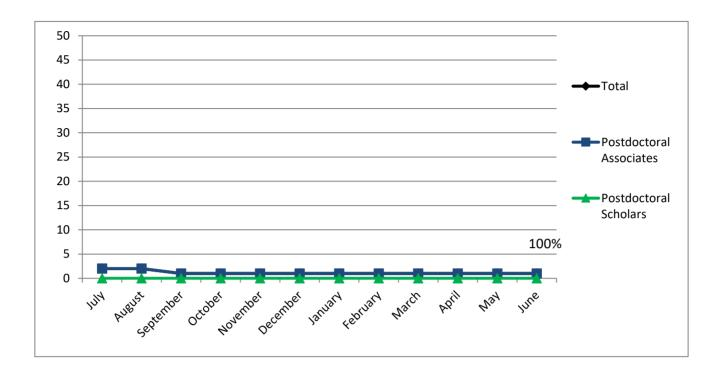
	Total	Postdoctoral Associates	Postdoctoral Scholars
July	3	3	0
August	3	3	0
September	4	4	0
October	3	3	0
November	3	3	0
December	3	3	0
January	3	3	0
February	2	2	0
March	2	2	0
April	2	2	0
May	2	2	0
June	2	2	0

University of Pittsburgh June 2021 Postdoctoral Data School of Social Work



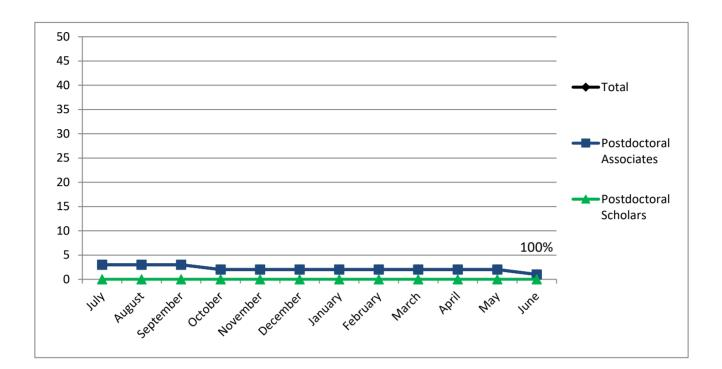
	Total	Postdoctoral Associates	Postdoctoral Scholars
July	2	2	0
August	2	2	0
September	3	3	0
October	2	2	0
November	2	2	0
December	2	2	0
January	2	2	0
February	2	2	0
March	2	2	0
April	2	2	0
May	2	2	0
June	2	2	0

University of Pittsburgh June 2021 Postdoctoral Data School of Education



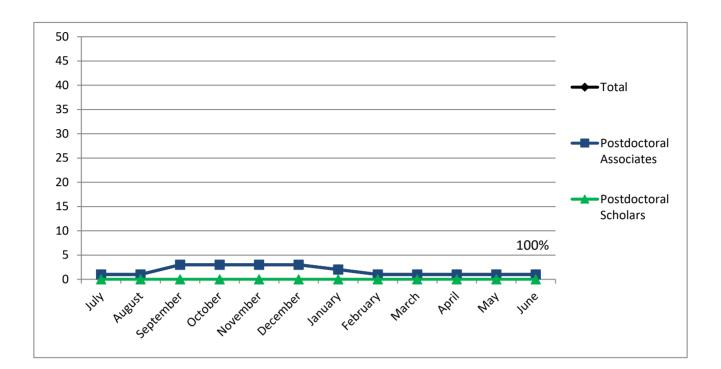
	Total	Postdoctoral Associates	Postdoctoral Scholars
July	2	2	0
August	2	2	0
September	1	1	0
October	1	1	0
November	1	1	0
December	1	1	0
January	1	1	0
February	1	1	0
March	1	1	0
April	1	1	0
May	1	1	0
June	1	1	0

University of Pittsburgh June 2021 Postdoctoral Data KATZ Graduate School of Business



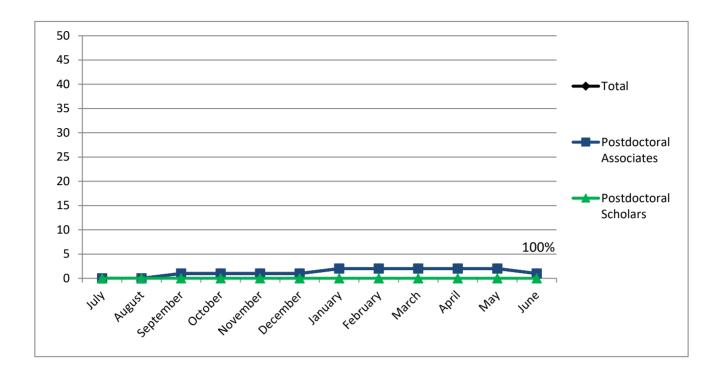
	Total	Postdoctoral Associates	Postdoctoral Scholars
July	3	3	0
August	3	3	0
September	3	3	0
October	2	2	0
November	2	2	0
December	2	2	0
January	2	2	0
February	2	2	0
March	2	2	0
April	2	2	0
May	2	2	0
June	1	1	0

University of Pittsburgh June 2021 Postdoctoral Data School of Computing and Information



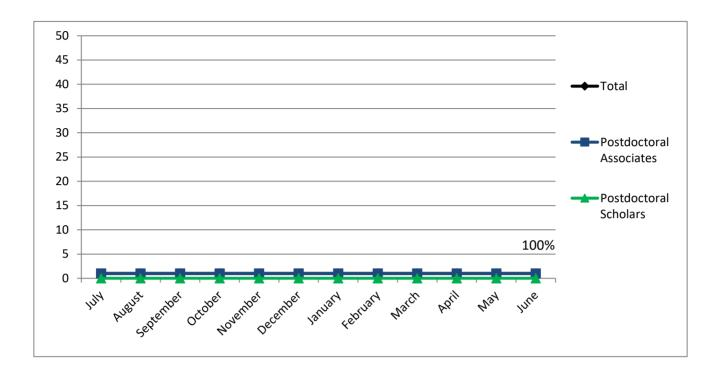
	Total	Postdoctoral Associates	Postdoctoral Scholars
July	1	1	0
August	1	1	0
September	3	3	0
October	3	3	0
November	3	3	0
December	3	3	0
January	2	2	0
February	1	1	0
March	1	1	0
April	1	1	0
May	1	1	0
June	1	1	0

University of Pittsburgh June 2021 Postdoctoral Data SVC and Provost



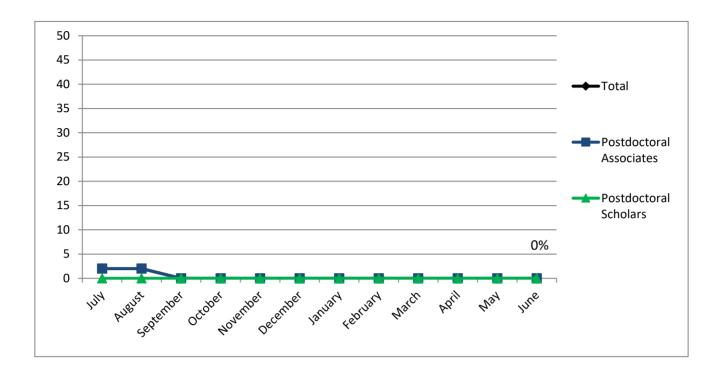
	Total	Postdoctoral Associates	Postdoctoral Scholars
July	0	0	0
August	0	0	0
September	1	1	0
October	1	1	0
November	1	1	0
December	1	1	0
January	2	2	0
February	2	2	0
March	2	2	0
April	2	2	0
May	2	2	0
June	1	1	0

University of Pittsburgh June 2021 Postdoctoral Data UPMC Hillman Cancer Center



	Total	Postdoctoral Associates	Postdoctoral Scholars
July	1	1	0
August	1	1	0
September	1	1	0
October	1	1	0
November	1	1	0
December	1	1	0
January	1	1	0
February	1	1	0
March	1	1	0
April	1	1	0
May	1	1	0
June	1	1	0

University of Pittsburgh June 2021 Postdoctoral Data Student Affairs



	Total	Postdoctoral Associates	Postdoctoral Scholars
July	2	2	0
August	2	2	0
September	0	0	0
October	0	0	0
November	0	0	0
December	0	0	0
January	0	0	0
February	0	0	0
March	0	0	0
April	0	0	0
May	0	0	0
June	0	0	0